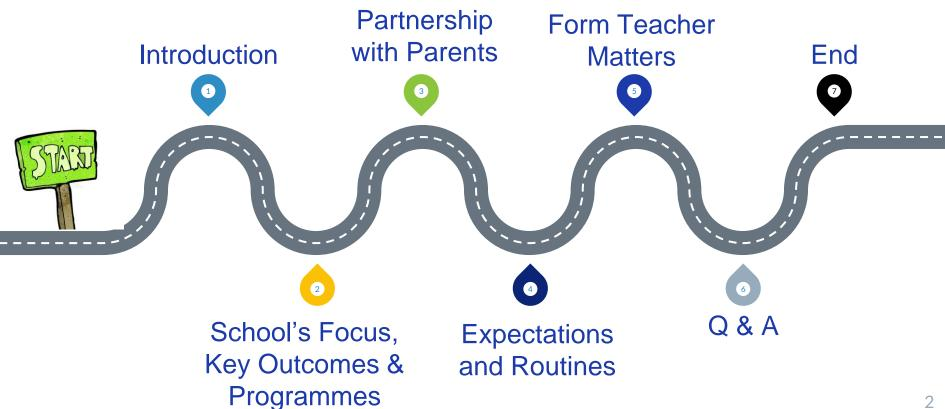


Parent-Teacher Meeting 1 26 January 2024

Agenda



1. Introduction

Form Teacher

Name:

Contact: @moe.edu.sg

Subjects Taught:

Co-form Teacher

Name:

Contact: @moe.edu.sg

Subjects Taught:

1. Introduction

Subject Teacher

Name:

Contact: @moe.edu.sg

Subject Taught:

Subject Teacher

Name:

Contact: @moe.edu.sg

Subject Taught:

1. Introduction

Subject Teacher

Name:

Contact: @moe.edu.sg

Subject Taught:

Subject Teacher

Name:

Contact: @moe.edu.sg

Subject Taught:

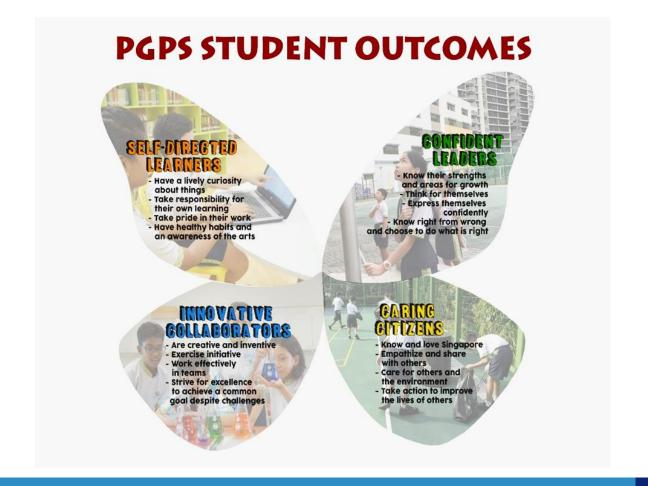
My Teaching Philosophy

Every student can LEARN, just not on the same day, or in the same way.



School's Focus, Key Outcomes & Programmes

2. Our School's Approach to Student Outcomes



Learning Dispositions

Learning Disposition	Description	Behavioural Descriptors		
Curiosity and Self- Directedness	I am interested to learn and motivated to find out more.	Stays focused during lessonParticipates in class discussions		
Responsibility and Diligence	I take ownership of my learning. I am driven to give my best.	Submits assigned homework on timePuts in effort to submit quality work		
Perseverance and Resilience	I am determined to keep going despite challenges. I am willing to pick myself up after setbacks.	Embraces challenging tasksShows willingness to try again despite setbacks		
Collaboration and Open-mindedness	I am willing to work with others to achieve a shared goal. I consider the opinions of others.	Contributes to group work		

9

P4 Programmes to grow Self-Directed Learners



EL Week

Library Programme and School-Wide Reading Programme



Math-nificent Week and Math Galore



SC Joy of Leaning



Design Thinking Workshop

P4 Programmes to grow Self-Directed Learners






Student ICON rollout to P4 level in 2024!



P4 Programmes to grow Self-Directed Learners



MTL Voice 21 Enrichment Programme



Creation of digital Life Cycle stories



Arts Fiesta

P4 Programmes to develop Confident Leaders





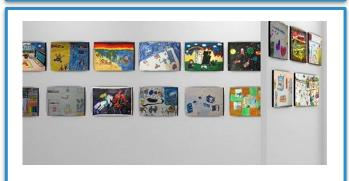
Leadership Opportunities:

Class Committee CCA Leaders
Student Leaders Peer Support Leaders PAM Ambassadors
Math Ambassador MTL Support Leaders
Math & Science E2K Programmes (NEW!)

P4 Programmes to develop Confident Leaders



Music Busking



Art Competition









PGPS Got Talent!

P4 Programmes to develop Innovative Collaborators



Food Recycling



Math Integrated Trail to Sports Hub
Math Galore

P4 Programmes to develop Innovative Collaborators



EL Week

MTL Fortnight



P4 Programmes to grow Caring Citizens



National Education

- Total Defence Day
- International Friendship Day
- Racial Harmony Day
- National Day

P4 Programmes to develop

Caring Citizens



MTL Experiential Learning

Values in Action (VIA):

- School Wide VIA -SHINE@PGPS
- Level Specific VIA Upcycling @ PGPS





Partnership with Parents

3. Partnership with Parents



So, how can you join us in engaging the mind, nurturing the heart and empowering the hands of your child?

Parent Partnership Tips for English

- Use standard English when conversing with your child.
- Refer to a dictionary when in doubt
- Encourage your child to practise writing. Emphasise that handwriting must be neat and legible.



Parent Partnership Tips for Math

- Ensure that your child have strong fundamentals (e.g. multiplication table)
- Encourage your child to ask questions to develop understanding
- Focus on the process, not the answer.
- Remind your child to show all the steps when solving problems

- Where and why are you stuck?
- How have you solved similar questions in school?
- ✓ Let's see how you arrived at the answer.
- How can we be sure that this answer is accurate?
- ✓ Is there another way to solve this?
- √ How can we do this better?



Parent Partnership Tips for Mother Tongue Languages

- > Motivate
 - Recognise your child's improvement
- > Role-model
 - Converse with your child in MTL
 - Be your child's audience encourage your child to show you what he/she has learnt at MTL class
- > Facilitate
 - Encourage your child to use a small white board to practise writing in MTL
 - Encourage your child to read MTL books independently and share what he has read with you

- Wander and wonder with your child; make trips to gardens and parks to appreciate the fauna and flora. Make trips to supermarket to appreciate the diversity of things.
- Observe, explore and discuss natural phenomena.
- Provide time / materials / resources for simple Science projects that can be done at home.

- Ask your child to revise regularly (must read the textbook).
- Check your child's workbook and file regularly. Make sure assignments are carefully completed and concepts understood.
- Work in partnership with your child's teacher.
- Keep the Science textbooks and workbooksfor future revision.
 Don't give them away.

- Use Making Thinking Visible (MTV) tools to make thinking visible.
 - See-Think-Wonder
 - I used to think... Now I think...
 - What makes you say that?
 - Encourage your child clarify his/her doubts with teacher as soon as possible.

 Annotate, Comprehend and Explain (ACE) method for Openended questions.

Annotate – highlight the key information

Comprehend – Understand the demand of the question and connect to the concepts learnt

Explain using the **CER** (Claim, Evidence and Reason) framework to answer comprehensively

Scope and Sequence for P3 and P4

Term	Р3	P4
I	Diversity of living and non-living things Classification of living things	Plant System Human Systems
2	Diversity of materials	Matter
3	Properties of magnets Making and using magnets	Heat Effects of Heat
4	Life cycles of plants Life cycles of animals	Light Shadows

P4 Science Assessments for 2024

	Term 1	Term 2	Term 3	Term 4
Weightings	WA 1 (5%) 15 marks	WA 2 (15%) 45 marks	WA 3 (10%) 30 marks	EYE (70%) 100 marks
Duration	30 min	1 hour	45 min	1h 45 min
Date, topics & Format	Please refer to assessment letter that will be send via PG			

Parent Partnership Tips for PE, Art & Music (PAM)



- **Encourage** your child to express themselves freely.
- Affirm your child's interests and efforts.
- Engage in a discussion with your child about things they have done, learnt or created in PAM lessons.

General tips for parents

- Encourage your child to express themselves freely and be curious
- Affirm your child's interests and efforts
- Check your child's activity book and files regularly. Make sure assignments are carefully completed and concepts understood.
- Encourage your child to pack his/her bag on their own

Values	Tagline	Desired Behaviour I will
Self-Discipline	Choose to do what is right	 Set personal goals and work hard towards achieving them think before I act and manage my own behavior Abide by the school rules Adopt healthy habits
Teamwork	Work collaboratively with others to achieve a common goal	 Participate and contribute actively to the team Encourage and motivate others Listen and respect the opinions of others Work and play with peers regardless of background (race/religion/language etc)
Responsibility	Take ownership of my own learning and my actions	 Remain curious and be self-motivated to learn Carry out work/duties given with diligence and complete them on time Take pride in producing good work Own up when I make mistakes and be willing to accept the consequences
Integrity	Be honest even when no one is watching	 Be honest in words and deeds Lead by example Uphold the good name of the school Keep to my words and promises
Valour	Show courage even in the face of challenges	 Show confidence in my own ability Embrace challenges Stand up for what is right Dare to try new learning experiences
Empathy	Seek to understand and show care for others	 Be mindful of others' feelings Help others in need Show respect to teachers and be courteous to others Look after the class, school and the environment



Expectations and routines

4. Expectations and routines (School)

Day	Monday	Tuesday	Wednesday	Thursday	Friday
Arrival	7.30 a.m.				
Dismissal	1.30 p.m. (for Primary 1 and 2) 1.40 p.m. (for Primary 3 to 6)			12.40 p.m.	
After School Programme	CCA Session 1 (2.15 - 4.15 p.m.) Session 2 (3.45 - 5.45 p.m.)	Supplementary/Remedial Slot 1 (2.15 - 3 p.m.) Slot 2 (3 - 3.45 p.m.)	Staff meeting	Supplementary/Remedial Slot 1 (2.15 - 3 p.m.) Slot 2 (3 - 3.45 p.m.) CCA (3.45 - 5.45 p.m.)	Staff development and learning

4. Expectations and routines (School)

Absenteeism:

All absence from school must be accompanied by a medical certificate or parent letter.

Students are not supposed to go overseas for holiday during school terms.

Pre-Assembly

7.20 a.m. onwards

Mon & Fri - Report to the Hall

Tues to Thurs - Report to the

Classrooms

Students are to bring a storybook for silent reading every day.

Late coming:

Students will be considered as late if he/she reports to school after 7.30 a.m.

Students are to report to school on time as they will be able to engage in pre-assembly activities.

4. Expectations and routines (School)

Prescribed uniform must worn to school at all times. This includes;

- School socks
- Black canvas shoes (all black)

Name tags on the school shirt should be positioned slightly above the school crest.

Carrying
handphones to
school as well as
cycling to school,
should be
accompanied by
the submission of
a signed consent
from parents.

No jewellery of any form or fancy watch is to be worn by students.

For more details and picture reference, you can refer to the student's daily organiser.
 (Pg 7 to 12)

4. Expectations and routines (Class)

Class rules

My expectations

Daily practises

- One Voice. Raise your hand and wait for your turn if you wish to contribute
- Be kind, courteous and helpful.
- Be the best that we can
 be. It is okay not to know,
 it is not okay not to try.

- Homework given has to be completed by the next day unless otherwise stated.
- Parents support to guide and monitor students learning on Student Learning Space (SLS)
- To check students' organiser / Classdojo daily for updates.

- Do revision regularly and finish homework first.
- Pack the school bag using the timetable given.
- Bring the necessary stationery for lessons.
- Practice good study habits by planning time wisely.



HOME EDUCATION

FEATURES

TEACHERS' DIGEST

MULTIMEDIA

FAQ

Home > Keeping our teens safe online

Keeping our teens safe online

15 APR 202



Source: https://www.schoolbag.edu.sg/story/keepingour-teens-safe-online

Managing risks online

- Talk to your child about hand phone usage and agree on some rules to guide them on screen time during school days.
- Be aware of who they are talking to or websites they are surfing. Advise them to be wary of not disclosing personal information and why.
- If your child is into gaming, do discuss with them to gradually reduce their gaming time from holidays to term time. Get them to understand the consequences if they allow gaming to take over their time.

Modes of Communication

School to Parent & Parent to School

CLASSDOJO

Will serve as the primary platform for communication between subject teachers and parents.

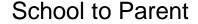




For:

- -Daily reminders
- -Clarification of matters with teachers.

STUDENT ORGANISER / EMAIL





Website:

punggolgreenpri.moe.edu.sg/

Phone Number: 65383011





-Termly newsletters
-Consent Forms
-Latest updates on School Matters
-Travel Declaration

PARENTS GATEWAY



Organiser reminders

- Ensure that the "Personal Particulars" page (Pg 1) is filled in correctly.
- Read through the updated School rules and acknowledge by signing Pg 13 of the student organiser.
- ► Help your child to set personal goals on Pg 19. (This page will be a work in progress and it would be good to revisit this page with your child/ward from time to time.)



Form Teacher Matters



A. Rationale and Intents of Homework

- Meaningful and relevant homework assignment forms an integral part of students' learning process as homework allows students to deepen their understanding and facilitates better retention of learning through:
 - ✓ Practising skills acquired
 - ✓ Reinforcing concepts taught
 - ✓ Applying knowledge learnt
- Homework provides students with the opportunity to learn beyond the classroom and nurtures greater self-discipline, time management and self-directedness in learning.
- Allows teachers to effectively identify students' learning gaps so that appropriate intervention and support can be provided to enhance students' learning.
- Through homework submissions, teachers can formatively assess students' learning progress and share timely feedback with parents so that they can be more involved in their child's learning.

B. Guiding Principles on Homework Assignment

Homework Management - In consideration for the students' well-being, the school refrains from giving homework for the following groups of students on these occasions:

- a) P1 Students in Term One
 - To allow P1 students to have a smoother transition into their primary school life
- b) P3-6 Students on Mondays (CCA Day)
 - To allow students ample rest time after attending CCA sessions
- c) P3-5 Students on scheduled Weighted Assessment (WA) Days
 - To give students time and space to do self-revision.
- d) All Students During Festive or Celebratory Holidays (e.g., CNY, Deepavali, Hari Raya, National Day & Children's Day)
 - To ensure that students can spend quality time and enjoy the celebrations with their families and loved ones

<u>NOTE</u>: If homework is given on days indicated in b) to d), more time would be given for students to complete their assigned task/s.

C. Developing Self-Directed Learners

Responsibilities of Students

Students should be self-directed and take ownership of their own learning by:

- Exercising personal responsibility in recording their daily assignments (including deadlines) in their Student Handbook
- Seeking clarifications if they are unclear with any assignment task or instructions
- Taking pride in completing their assignments, ensuring that they put in their best effort to produce quality work for submission
- Exercising self-discipline in submitting all assignments (including corrections) on time

D. School-Home Partnership

Parents' Role

With strong School-Home Partnership, parents can work closely with their child's form and subject teachers, to play an active role in supporting their child's learning through:

- Checking their child's Student Handbook and supervising them in their homework completion
- Providing a conducive environment at home (i.e., having a quiet study area that is well lit and free from distractions) for their child to revise and complete their assigned homework
- Establishing daily routines for their child to work on their assigned homework for the
 day, while ensuring that there is ample rest and play time set aside for their wellbeing
- Guiding their child when he/she faces difficulties in completing their assignments and encouraging their child to make an attempt to do the assignment even if he/she finds them challenging

Please refer to our school website for more details www.punggolgreenpri.moe.edu.sg



Q&A

Parents' Feedback Survey



https://go.gov.sg/parents-briefing20 24 Kindly scan the QR Code and complete the Parents' Feedback Survey.

This will help us plan for our future events better.

Thank you!

Thank

S.T.R. V.E